

City of Dunwoody Council Retreat Chief Billy Grogan February 4, 2016

Dunwoody Police Department Five Year Staffing Plan

Dunwoody Police Department

Current facts about our department and community.

- •Department formed April 1, 2009
- Beginning Staffing
 - 40 Sworn Officers
 - •8 Civilians
- Nighttime population = 47,000
- •Daytime population = 100,000
- Current Staffing
 - •58 Sworn Officers
 - •10 Civilians

Current Service Requirement

What services did we provide in 2015?

- •56,399 Calls for Service Up 3.9%
- •2,146 Part 1 Crimes Down -4.9%
- •88 Crimes Against Persons Up 35.4%
- •656 Forgery/Fraud Calls Up 15.9%
- •2,129 Arrests Down -12.5%
- •737 Shoplifting Arrests Up 4.2%
- •2,979 Accidents Up 8.6%
- •7,037 Citations Down -12.6%

Current Service Requirement

What services did we provide in 2015?

- •87 Community Events
- •1,818 Pieces of Evidence Processed
- •173 Permits Issued Up 21%
- •819 Fingerprints
- •1,827 Open Records Requests

Current Workload Compared to Others - 2015

How does the workload of our staff compare to other police departments?

					=					
2015	Population	% Difference	Officers	% Difference	Per 1,000	% Difference	Part 1 Crime	% Difference	Crime Rate	% Difference
Dunwoody	47,531		54		1.14		2,146	1	45.1	
Sandy Springs	101,180	112.9%	128	3 137.0%	1.27	7 11.4%	2,904	4 35.3%	6 28.7	-36.4%
Johns Creek	84,093	38.3%	66	8.2%	0.78	-22.9%	654	-74.9%	7.8	-179.0%
Roswell	95,373	100.7%	146	170.4%	1.53	34.7%	1,991	1 -7.2%	20.9	-53.8%
Alpharetta	63,442	33.5%	104	92.6%	1.64	44.3%	1,305	-39.2%	20.6	-54.4%
Smyrna	53,080	11.7%	94	74.1%	1.77	7 55.9%	1,695	-21.0%	31.9	-29.3%
Brookhaven	50,000	5.2%	69	27.8%	1.38	3 21.5%	1,423	-33.7%	28.5	-37.0%
Peachtree City	34,706	-27.0%	63	16.7%	1.82	59.8%	452	-78.9%	13.0	-71.2%

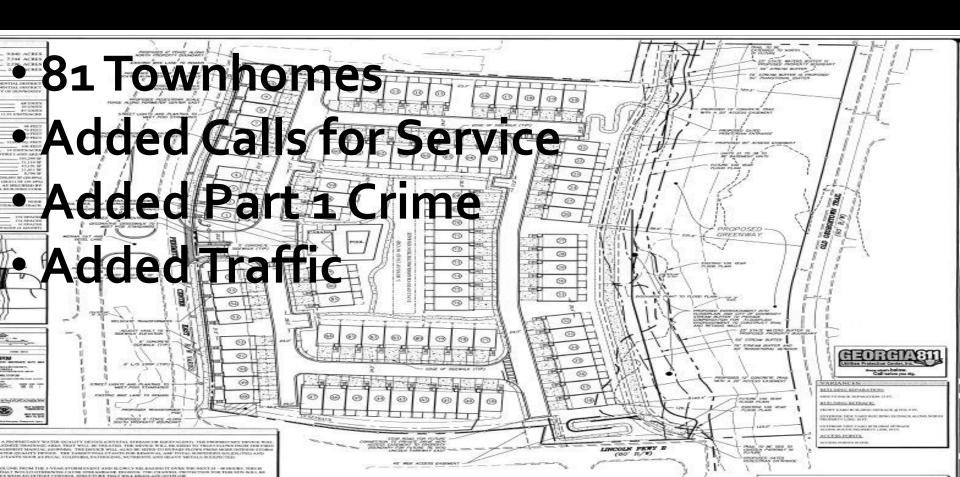


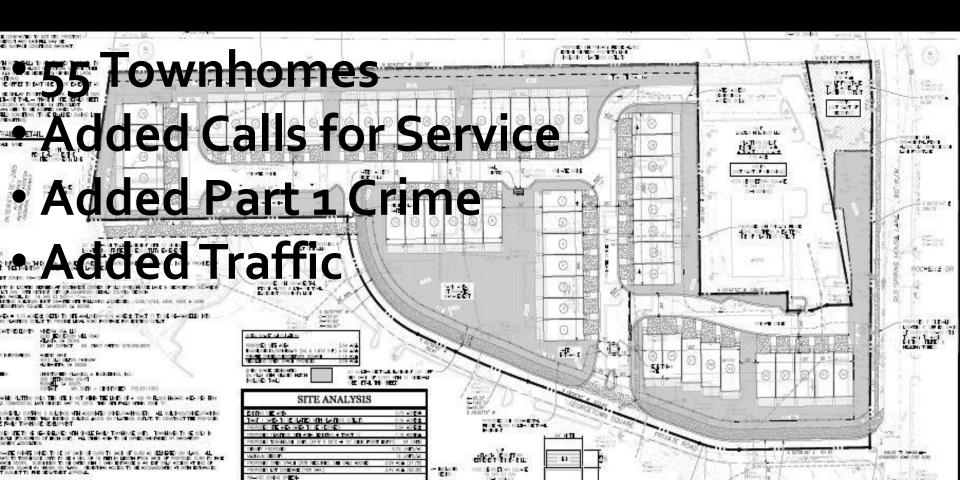
How will future development impact our delivery of services?




• Several Outparce System at Sterling Pointe / Dunwoody Hotel Development Partners, LLC / Atlanta GA

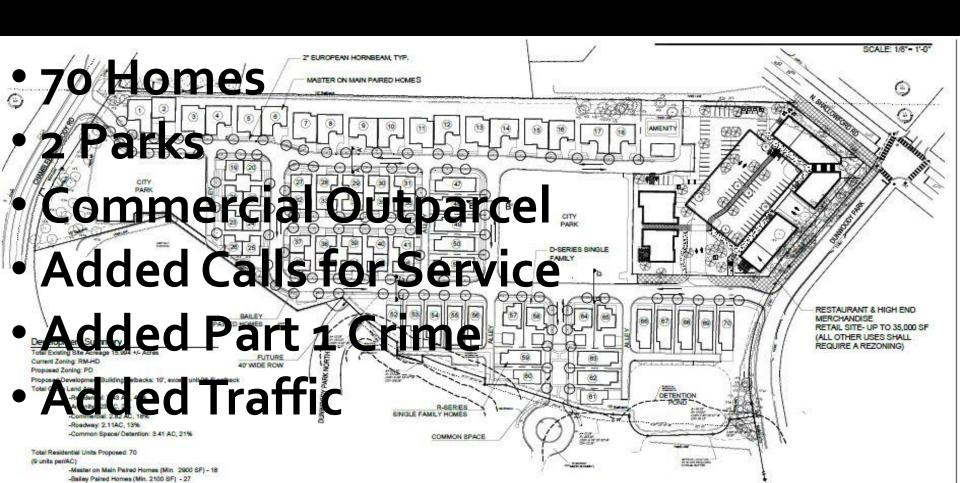














2017	2018	2019	2020	2021
PSR				
Permit Technician				
Prisoner Transport				
Community Outreach Officer				
\$262,504				

2017	2018	2019	2020	2021
PSR	Detective			
Permit Technician	3 Patrol Officers			
Prisoner Transport				
Community Outreach Officer				
\$262,504				

2017	2018	2019	2020	2021
PSR	Detective	Sergeant – SIU		
Permit Technician	3 Patrol Officers	3 Patrol Officers		
Prisoner Transport				
Community Outreach Officer				
\$262,504				

2017	2018	2019	2020	2021
PSR	Detective	Sergeant – SIU	2 Patrol Officers	
Permit Technician	3 Patrol Officers	3 Patrol Officers	Detective	
Prisoner Transport				
Community Outreach Officer				
\$262,504				

2017	2018	2019	2020	2021
PSR	Detective	Sergeant – SIU	2 Patrol Officers	3 Patrol Officers
Permit Technician	3 Patrol Officers	3 Patrol Officers	Detective	
Prisoner Transport				
Community Outreach Officer				
\$262,504				

Questions?

Any and all questions are welcome.